

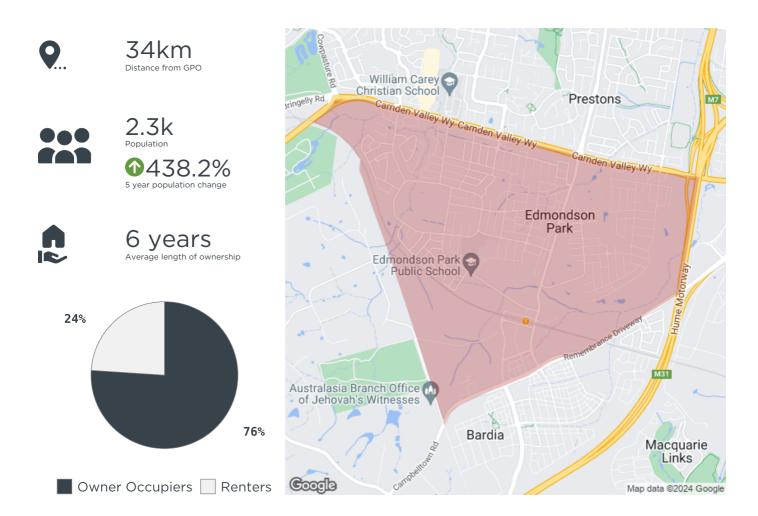
Edmondson Park NSW 2174

Stuart Zullo 0418 663105 / Sam Loschiavo 0475 739071

Phone: 02 9731 6204







The size of Edmondson Park is approximately 6.2 square kilometres. It has 7 parks covering nearly 20.4% of total area. The population of Edmondson Park in 2011 was 424 people. By 2016 the population was 2,282 showing a population growth of 438.2% in the area during that time. The predominant age group in Edmondson Park is 30-39 years. Households in Edmondson Park are primarily couples with children and are likely to be repaying \$3000 - \$3999 per month on mortgage repayments. In general, people in Edmondson Park work in a professional occupation. In 2011, 60.9% of the homes in Edmondson Park were owner-occupied compared with 74.5% in 2016. Currently the median sales price of houses in the area is \$1,220,000.

Total dwellings	Total new listings*	Median Value	Total number currently listed
3,251	118	\$1,257,910	23
961	54	\$685,245	8

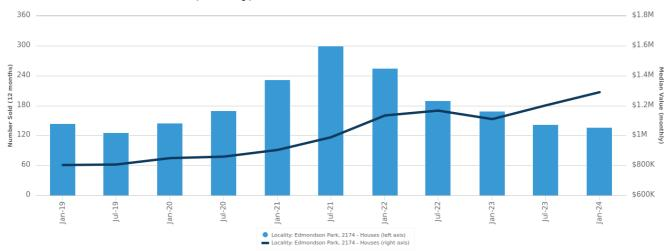
<sup>\*</sup>Total number of unique properties listed for sale over the past 12 months.



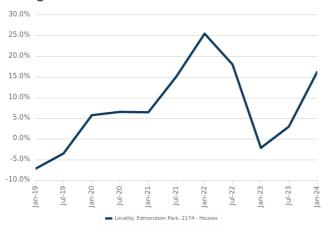


### Houses: For Sale

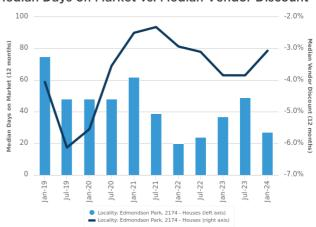
#### Number Sold vs. Median Value (monthly)



#### Change in Median Value



#### Median Days on Market vs. Median Vendor Discount





**\$\$\$** 

\$1,395,000

The 75th percentile sale price of sales over the past 12 months within the suburb.

\$\$ Median Price\*

\$1,220,000

The middle sale price of all transactions recorded over the past 12 months within the suburb. Note that sale prices lower than \$10,000 and higher than \$80,000,000 are excluded from the analysis.

\$
Lower Quartile Price\*

\$1,050,000

The 25th percentile sale price of sales over the past 12 months within the suburb.

<sup>\*</sup>Statistics are calculated over a rolling 12 month period





# Houses: Market Activity Snapshot

#### On The Market





## Recently Sold



There are no 2 bedroom Houses on the market in this suburb



39 Gallipoli Drive Edmondson Park NSW

Sold on 17 Jan 2024 \$0



42/51-55 Hutton Road Edmondson Park NSW

Sold on 18 Dec 2023 \$0







Lot 6502 Caldwell Avenue **Edmondson Park NSW** 

Listed on 06 May 2024 Not Disclosed



No photo

available







Sold on 26 Apr 2024 \$0





114b Passendale Road **Edmondson Park NSW** 

Listed on 29 Apr 2024 For Sale | Aldo Palermo





BEDROOMS



LOT 6305 Caldwell Avenue Edmondson Park NSW

Sold on 15 Mar 2024



Not Disclosed





Lot 6506 Caldwell Avenue Edmondson Park NSW

Listed on 05 May 2024 Not Disclosed





Sold on 30 Apr 2024 \$380,000

**Edmondson Park NSW** 





3 Hammon Place Edmondson Park NSW

Listed on 05 May 2024 Contact Agent



LOT 6507 Caldwell Avenue Edmondson Park NSW

Sold on 29 Apr 2024 Not Disclosed





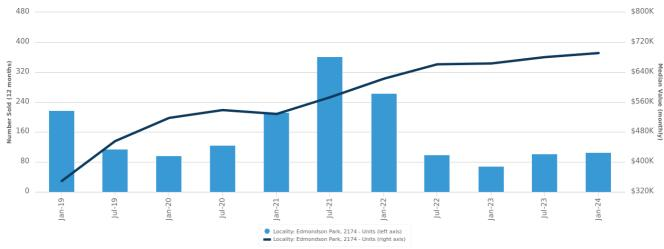
= number of houses currently On the Market or Sold within the last 6 months

06 May 2024 Page 4

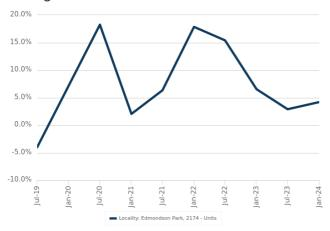


# Units: For Sale

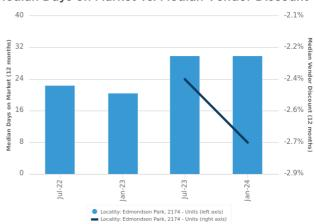
### Number Sold vs. Median Value (monthly)

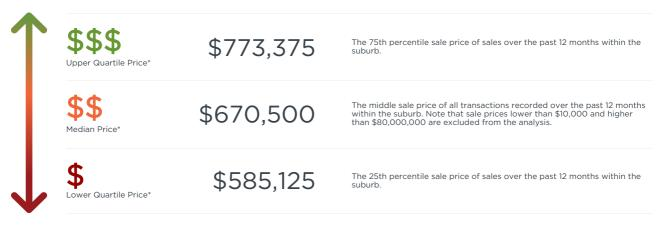


#### Change in Median Value



#### Median Days on Market vs. Median Vendor Discount





<sup>\*</sup>Statistics are calculated over a rolling 12 month period





# Units: Market Activity Snapshot

#### On The Market





Listed on 06 May 2024 \$615,000









707/4 Henderson Road **Edmondson Park NSW** 

Sold on 18 Mar 2024 \$580,000

Recently Sold



1/120 Passendale Road Édmondson Park NSW

Sold on 13 Mar 2024 \$550,000











154 Macdonald Road

Listed on 01 May 2024 Offers \$850,000 to \$865,000

Edmondson Park NSW











204/361-363 Bernera Road Edmondson Park NSW

Sold on 19 Mar 2024 \$695,000









27/58-70 Passendale Road Edmondson Park NSW

Listed on 01 May 2024 \$699,000 - \$730,000







54 Carnegie Street **Edmondson Park NSW** 

Sold on 11 Mar 2024 \$845,000







23/40 Burrows Avenue **Edmondson Park NSW** 

Listed on 04 May 2024 \$850,000 - \$900,000





9/40 Burrows Avenue Edmondson Park NSW

Sold on 01 Feb 2024 \$820,000









**62 Farrell Street Edmondson Park NSW** 

Listed on 01 May 2024 \$920,000 - \$950,000



38 Farrell Street Edmondson Park NSW

Sold on 30 Nov 2023 \$930,000





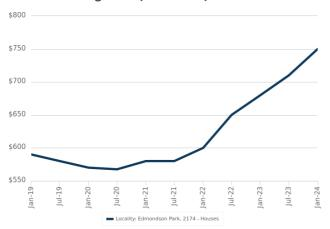




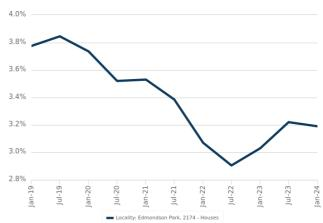


## Houses: For Rent

#### Median Asking Rent (12 months)



#### Indicative Gross Rental Yield (12 months)





# Houses: Rental Activity Snapshot

# For Rent







32a Wakeling Drive Edmondson Park NSW Listed on 06 May 2024 \$480/W







9 Chiplin Road Edmondson Park NSW 2174



Listed on 05 May 2024 \$550/W







There are no 3 bedroom Houses for rent in this suburb







19 Drues Avenue Edmondson Park NSW

Listed on 06 May 2024 \$780/W





11 Foley Road Edmondson Park NSW 2174



Listed on 06 May 2024 \$880/W





= number of houses observed as On the Market for Rent within the last month

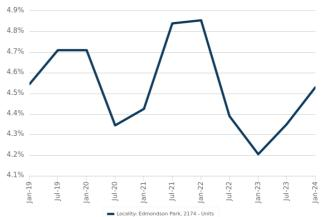




# **Units: For Rent**



# Indicative Gross Rental Yield (12 months)





# Units: Rental Activity Snapshot

### For Rent







233 Dalmatia Avenue Edmondson Park NSW

Listed on 06 May 2024 \$390/W







302/120 Passendale Road Edmondson Park NSW

Listed on 02 May 2024 \$550/W











204/361-363 Bernera Road Edmondson Park NSW

Listed on 06 May 2024 \$600/W





3 Chiplin Road Edmondson Park NSW 2174











There are no 3 bedroom Units for rent in this suburb



= number of units observed as On the Market for Rent within the last month



### **DISCLAIMER**

#### Copyright

This publication reproduces materials and content owned or licenced by CoreLogic and may include data, statistics, estimates, indices, photographs, maps, tools, calculators (including their outputs), commentary, reports and other information (CoreLogic Data).

#### CoreLogic Standard Disclaimer

The CoreLogic Data provided in this publication is of a general nature and should not be construed as specific advice or relied upon in lieu of appropriate professional advice.

While CoreLogic uses commercially reasonable efforts to ensure the CoreLogic Data is current, CoreLogic does not warrant the accuracy, currency or completeness of the CoreLogic Data and to the full extent permitted by law excludes liability for any loss or damage howsoever arising (including through negligence) in connection with the CoreLogic Data.

This publication contains data and statistics provided by the Australian Bureau of Statistics, available at http://www.abs.gov.au/ and reproduced under Creative Commons Attribution 2.5 http://creativecommons.org/licenses/by/2.5/au/legalcode.

#### **Mapping Data**

A map showing an area or boundaries of a property is indicative only and may not be complete or accurate.

#### State and Territory Data

Contains property sales information provided under licence from the Land and Property Information ("LPI"). RP Data Pty Ltd trading as CoreLogic is authorised as a Property Sales Information provider by the LPI.

If you have any questions or concerns about the information in this report, please contact our customer care team.

Within Australia: 1300 734 318 Outside Australia: (+61) 7 3114 9999 Email us:customercare@corelogic.com.au