

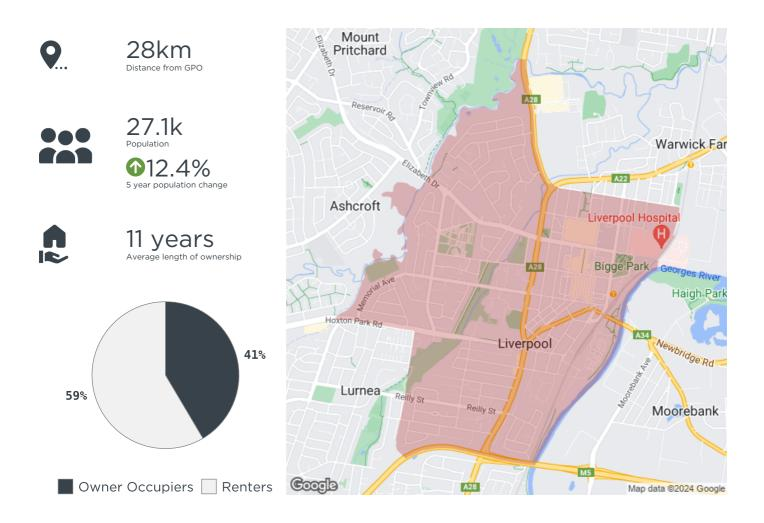
Liverpool NSW 2170

Stuart Zullo 0418 663105 / Sam Loschiavo 0475 739071



Phone: 02 9731 6204





The size of Liverpool is approximately 6.4 square kilometres. It has 39 parks covering nearly 16.7% of total area. The population of Liverpool in 2011 was 24,094 people. By 2016 the population was 27,092 showing a population growth of 12.4% in the area during that time. The predominant age group in Liverpool is 30-39 years. Households in Liverpool are primarily couples with children and are likely to be repaying \$1800 - \$2399 per month on mortgage repayments. In general, people in Liverpool work in a professional occupation. In 2011, 45.2% of the homes in Liverpool were owner-occupied compared with 39.4% in 2016. Currently the median sales price of houses in the area is \$950,000.

Total dwellings	Total new listings*	Median Value	Total number currently listed
3,420	110	\$989,827	17
9,367	497	\$450,834	141

*Total number of unique properties listed for sale over the past 12 months.

06 May 2024

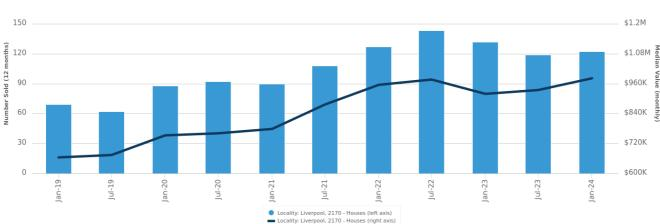
© Copyright 2024 | RP Data Pty Ltd trading as CoreLogic Asia Pacific (CoreLogic) and its licensors are the sole and exclusive owners of all rights, title and interest (including intellectual property rights) subsisting in this publication including any data, analytics, statistics and other information. All rights reserved. No reproduction, distribution, or transmission of the copyrighted materials is permitted. The information is deemed reliable but not guaranteed.



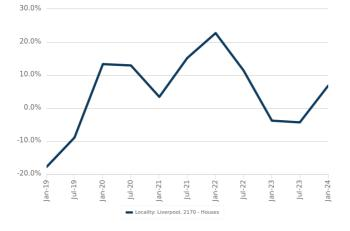
\$1.32M

Houses: For Sale

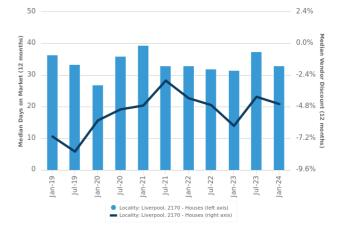


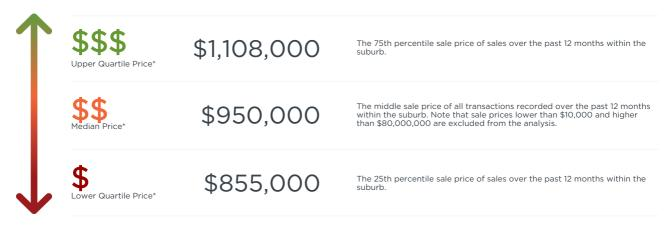


Change in Median Value



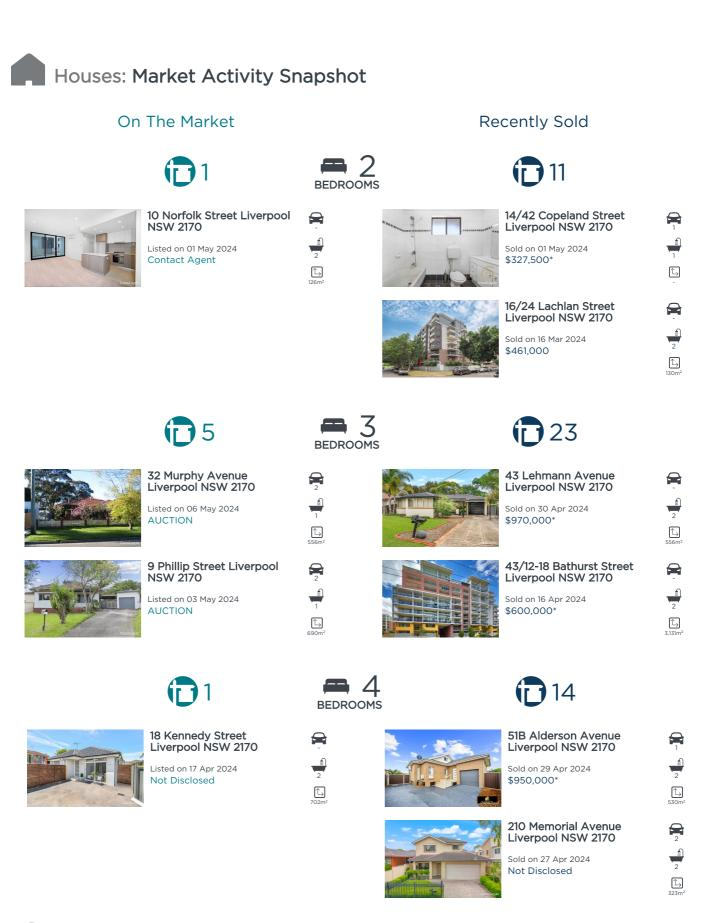
Median Days on Market vs. Median Vendor Discount





*Statistics are calculated over a rolling 12 month period

06 May 2024



= number of houses currently On the Market or Sold within the last 6 months

*Agent advised

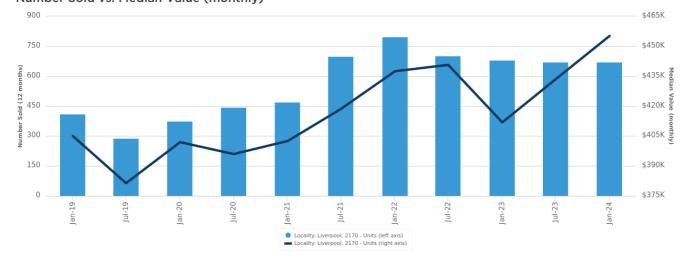
06 May 2024

© Copyright 2024 | RP Data Pty Ltd trading as CoreLogic Asia Pacific (CoreLogic) and its licensors are the sole and exclusive owners of all rights, title and interest (including intellectual property rights) subsisting in this publication including any data, analytics, statistics and other information. All rights reserved. No reproduction, distribution, or transmission of the copyrighted materials is permitted. The information is deemed reliable but not guaranteed.

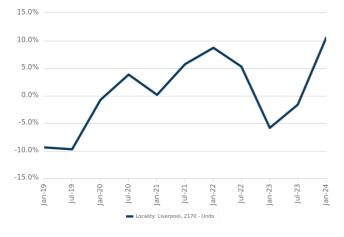


Units: For Sale

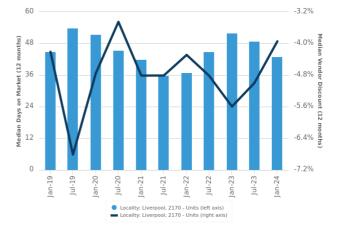
- — Number Sold vs. Median Value (monthly)



Change in Median Value



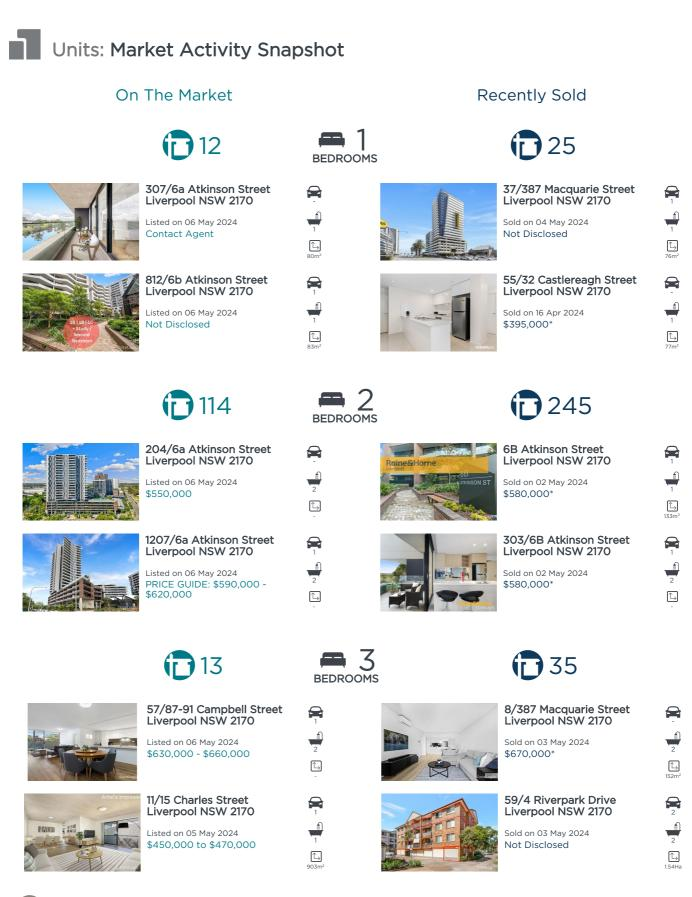
Median Days on Market vs. Median Vendor Discount



	\$\$\$ Upper Quartile Price*	\$560,000	The 75th percentile sale price of sales over the past 12 months within the suburb.
	\$\$ Median Price*	\$485,000	The middle sale price of all transactions recorded over the past 12 months within the suburb. Note that sale prices lower than \$10,000 and higher than \$80,000,000 are excluded from the analysis.
	\$ Lower Quartile Price*	\$392,000	The 25th percentile sale price of sales over the past 12 months within the suburb.

*Statistics are calculated over a rolling 12 month period

06 May 2024



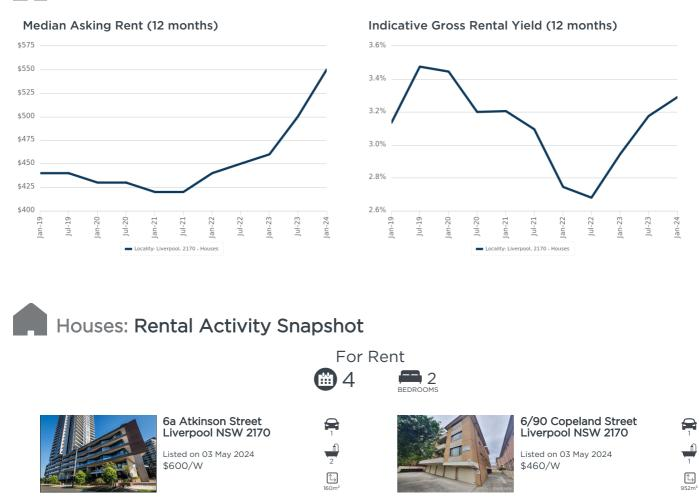
= number of units currently On the Market or Sold within the last 6 months

*Agent advised

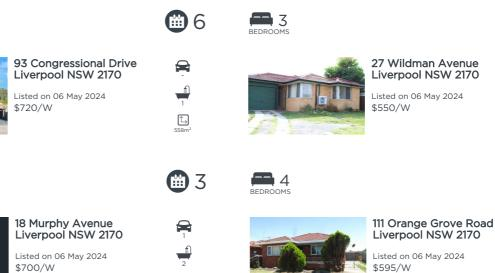
06 May 2024



Houses: For Rent







Liverpool NSW 2170

\$595/W

= number of houses observed as On the Market for Rent within the last month

06 May 2024

1

 $\widehat{\ })$

1

 $\widehat{\ }$

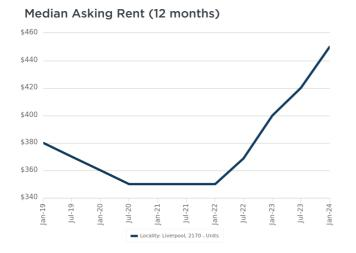
© Copyright 2024 | RP Data Pty Ltd trading as CoreLogic Asia Pacific (CoreLogic) and its licensors are the sole and exclusive owners of all rights, title and interest (including intellectual property rights) subsisting in this publication including any data, analytics, statistics and other information. All rights reserved. No reproduction, distribution, or transmission of the copyrighted materials is permitted. The information is deemed reliable but not guaranteed.

 $\widehat{}$

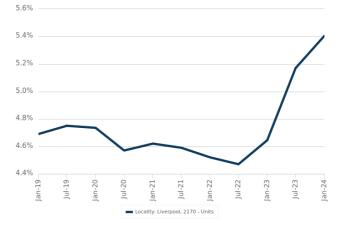


1

Units: For Rent

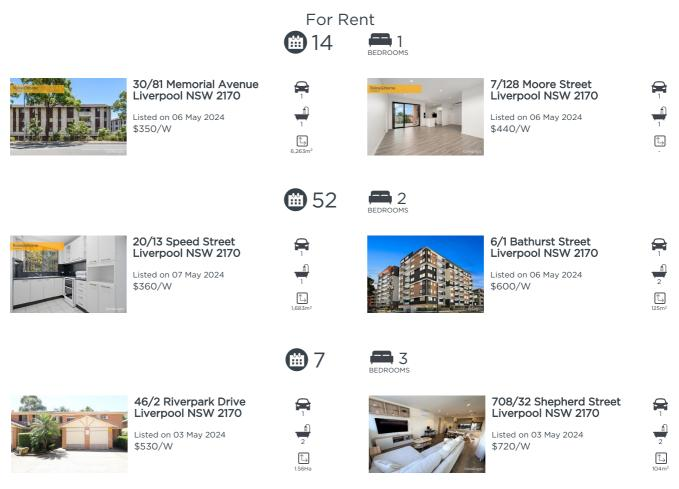


Indicative Gross Rental Yield (12 months)



1

Units: Rental Activity Snapshot



= number of units observed as On the Market for Rent within the last month

06 May 2024

© Copyright 2024 | RP Data Pty Ltd trading as CoreLogic Asia Pacific (CoreLogic) and its licensors are the sole and exclusive owners of all rights, title and interest (including intellectual property rights) subsisting in this publication including any data, analytics, statistics and other information. All rights reserved. No reproduction, distribution, or transmission of the copyrighted materials is permitted. The information is deemed reliable but not guaranteed.



DISCLAIMER

Copyright

This publication reproduces materials and content owned or licenced by CoreLogic and may include data, statistics, estimates, indices, photographs, maps, tools, calculators (including their outputs), commentary, reports and other information (CoreLogic Data).

CoreLogic Standard Disclaimer

The CoreLogic Data provided in this publication is of a general nature and should not be construed as specific advice or relied upon in lieu of appropriate professional advice.

While CoreLogic uses commercially reasonable efforts to ensure the CoreLogic Data is current, CoreLogic does not warrant the accuracy, currency or completeness of the CoreLogic Data and to the full extent permitted by law excludes liability for any loss or damage howsoever arising (including through negligence) in connection with the CoreLogic Data.

This publication contains data and statistics provided by the Australian Bureau of Statistics, available at http://www.abs.gov.au/ and reproduced under Creative Commons Attribution 2.5 http://creativecommons.org/licenses/by/2.5/au/legalcode.

Mapping Data

A map showing an area or boundaries of a property is indicative only and may not be complete or accurate.

State and Territory Data

Contains property sales information provided under licence from the Land and Property Information ("LPI"). RP Data Pty Ltd trading as CoreLogic is authorised as a Property Sales Information provider by the LPI.

If you have any questions or concerns about the information in this report, please contact our customer care team.

Within Australia: 1300 734 318 Outside Australia: (+61) 7 3114 9999 Email us:customercare@corelogic.com.au